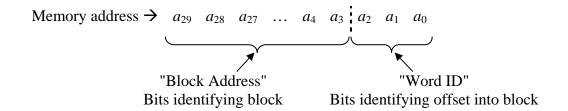
Memory Blocks

DEFINITION: A *block* is a group of neighboring words in memory identified by bits of address excluding "w" word ID bits

EXAMPLE: Assume a block uses three word ID bits, i.e., w=3. Memory addresses for this system are therefore broken up as shown in the figure below.



EXERCISE: Which addresses below are contained the same block as the address 0x546A5 for a block size of 8 words?

Locality of Reference Principle

DEFINITION: During execution, memory references of both data and instructions tend to cluster together over a short period of time. Examples of instructions that might cluster together are iterative loops or functions. It might even be possible for a compiler to organize data so that data elements that are accessed together are contained in the same block.

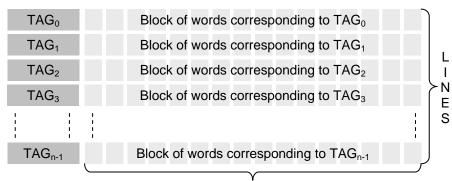
EXAMPLE: Identify how many times the processor "touches" each piece of data and each line of code in the following snippet of code.

int values[6] = {9, 34, 67, 23, 7, 3}; int count; int sum = 0; for (count = 0; count < 8; count++) sum += values[count];

General Organization of a Cache

POINTS OF INTEREST:

- Tags are unique identifiers derived from the address of the block contained in the corresponding line.
- When one word is loaded into the cache, all of the words in the same block are loaded into a single line.
- The number of lines in a cache equals the size of the cache divided by the number of words in a block.



Block of 2^{w} words where w = # of word ID bits

Direct Mapping Algorithm

Cache

POINTS OF INTEREST:

- Each block of main memory maps to only one cache line i.e. if a block is in cache, it will always be found in the same place
- Line number is calculated using the function

i = j modulo m

where

i = cache line number

j = block number derived from addressm = number of lines in the cache

- The memory address is divided into three parts which are from right to left: the word id, the bits identifying the cache line number where the block is stored, and the tag.
- 2¹ = number of lines in cache
- 2^w = number of words in a block
- 2^t = number of blocks in memory that map to the same line in the cache.

EXAMPLE: What cache line number will the following addresses be stored to, and what will the minimum address and the maximum address of each block they are in be if we have a cache with $2^{12} = 4$ K lines of $2^4 = 16$ words to a block in a $2^{28} = 256$ Meg memory space?

a.) 0x9ABCDEF

b.) 0x1234567

EXAMPLE: Assume that a portion of the tags in the cache in our example looks like the table below. Which of the following addresses are contained in the cache?

a.) 0x438EE8 b.) 0xF18EFF c.) 0x6B8EF3 d.) 0xAD8EF3

| Tag (binary) | Line number (binary) | Addresses wi/ block | | | |
|--------------|----------------------|---------------------|----|----|----|
| | | 00 | 01 | 10 | 11 |
| 0101 0011 | 1000 1110 1110 10 | | | | |
| 1110 1101 | 1000 1110 1110 11 | | | | |
| 1010 1101 | 1000 1110 1111 00 | | | | |
| 0110 1011 | 1000 1110 1111 01 | | | | |
| 1011 0101 | 1000 1110 1111 10 | | | | |
| 1111 0001 | 1000 1110 1111 11 | | | | |

EXAMPLE: For the previous example, how many lines does the cache contain? How many blocks can be mapped to a single line of the cache?

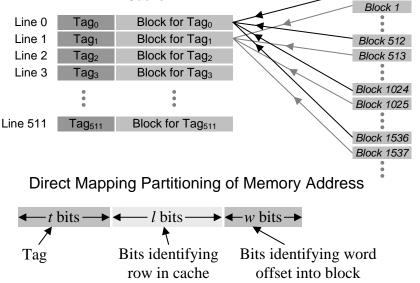
PROS: Simple & inexpensive

CONS: If program repeatedly accesses 2 blocks that map to same line, get high cache misses (thrashing)

Fully Associative Mapping Algorithm

POINTS OF INTEREST:

- A main memory block can load into any line of cache
- Every line's tag must be examined for a match

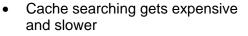


c.) 0xD43F6C2

Memory

Block 0

- The algorithm for storing is independent of the size of the cache
- Fully Associative Mapping Memory Address Partitioning



Memory address is interpreted as:
 Least significant w bits = word position within block

Bits identifying word offset into block

• Most significant s bits = tag used to identify which block is stored in a particular line of cache

EXAMPLE: Assume that a portion of the tags in the cache in our example looks like the table below. Which of the following addresses are contained in the cache?

Tag

a.) 0x438EE8

•

b.) 0xF18EFF

c.) 0x6B8EF3

d.) 0xAD8EF3

Memory

Block 0

Block 1

•

Block 128 Block 129

Block 256 Block 257

Block 384

Block 385

•

| Tag (binary) | Addresses wi/ block | | | |
|-----------------------------|---------------------|----|----|----|
| | 00 | 01 | 10 | 11 |
| 0101 0011 1000 1110 1110 10 | | | | |
| 1110 1101 1100 1001 1011 01 | | | | |
| 1010 1101 1000 1110 1111 00 | | | | |
| 0110 1011 1000 1110 1111 11 | | | | |
| 1011 0101 0101 1001 0010 00 | | | | |
| 1111 0001 1000 1110 1111 11 | | | | |

Replacement Algorithms

There must be a method for selecting which line in the cache is going to be replaced when there's no room for a new line

POINTS OF INTEREST:

- Hardware implemented algorithm for speed
- There is no need for a replacement algorithm with direct mapping since each block only maps to one line just replace line that is in the way.
- Types of replacement algorithms:
 - o Least Recently used (LRU) replace the block that hasn't been touched in the longest period of time
 - First in first out (FIFO) replace block that has been in cache longest
 - Least frequently used (LFU) replace block which has had fewest hits
 - Random just pick one, only slightly lower performance than use-based algorithms LRU, FIFO, and LFU

Set Associative Mapping Algorithm

Cache

- POINTS OF INTEREST:
 Address length is s + w bits
- Cache is divided into a number of sets, v = 2^d
- k blocks/lines can be contained within each set
- k lines in a cache is called a k-way set associative mapping
- Number of lines in a cache = v•k = k•2^d
- Size of tag = (s-d) bits
- Each block of main memory maps to only one cache set, but k-lines can occupy a set at the same time

| Tag ₀ | Block for Tag ₀ | |
|--------------------|------------------------------|-------|
| Tag₁ | Block for Tag ₁ | Cot 0 |
| Tag ₂ | Block for Tag ₂ | Set 0 |
| Tag₃ | Block for Tag ₃ | |
| Tag₄ | Block for Tag ₄ | |
| Tag₅ | Block for Tag₅ | Set 1 |
| Tag ₆ | Block for Tag ₆ | |
| Tag ₇ | Block for Tag ₇ | |
| Tag ₈ | Block for Tag ₈ | |
| • | • | |
| • | • | |
| Tag ₅₁₁ | Block for Tag ₅₁₁ | j |

- Two lines per set is the most common organization.
 - This is called 2-way associative mapping
 - A given block can be in one of 2 lines in only one specific set
 - Significant improvement over direct mapping
 - Replacement algorithm simply uses LRU with a USE bit. When one block is referenced, its USE bit is set while its partner in the set is cleared

| e most | Effect of | Cache Set S | Size on Word | Address Partitioning |
|--------------------------|-----------|-------------|-----------------|--|
| / | Tag bits | Set ID bits | ID bits | |
| g . | 18 bits | 9 bits | 3 bits | Direct mapping (1 line/set) |
| be in one le specific | 19 bits | 8 bits | 3 bits | 2-way set associative (2 ¹ lines/set) |
| | 20 bits | 7 bits | 3 bits | 4-way set associative (2 ² lines/set) |
| ment over | 21 bits | 6 bits | 3 bits | 8-way set associative (2 ³ lines/set) |
| ithm | • | • | 0 0 | |
| rith a USE | 25 bits | 2 bits | 3 bits | 128-way set associative (2 ⁷ lines/set) |
| k is | 26 bits | 1 bit | 3 bits | 256-way set associative (2 ⁸ lines/set) |
| bit is set | 27 bit | S | 3 bits | Fully associative (1 big set) |
| the set is | | | | |

Writing to a Cache

Must not overwrite a cache block unless main memory is up to date

Two main problems:

- If cache is written to, main memory is invalid or if main memory is written to, cache is invalid Can occur if I/O can address main memory directly
- Multiple CPUs may have individual caches; once one cache is written to, all caches are invalid

Write Through: All writes go to main memory as well as cache

- Multiple CPUs can monitor main memory traffic to keep local (to CPU) cache up to date
- Lots of traffic and slows writes

Write Back: Updates initially made in cache only

- Update bit for cache slot is set when update occurs
- If block is to be replaced, write to main memory only if update bit is set
- Other caches get out of sync
- I/O must access main memory through cache
- Research shows that 15% of memory references are writes

Multiple Processors with Multiple Caches:

• Even if a write through policy is used, other processors may have invalid data in their caches

Solutions to Prevent Problems with Multiprocessor/cache systems

- Bus watching with write through each cache watches the bus to see if data they contain is being written to the main memory by another processor. All processors must be using the write through policy
- Hardware transparency a "big brother" watches all caches, and upon seeing an update to any
 processor's cache, it updates main memory AND all of the caches
- Noncacheable memory Any shared memory (identified with a chip select) may not be cached.

Unified versus Split Caches

- Split into two caches one for instructions, one for data
 - o Disadvantages
 - Questionable as unified cache balances data and instructions merely with hit rate.
 - Hardware is simpler with unified cache
 - o Advantage
 - What a split cache is really doing is providing one cache for the instruction decoder and one for the execution unit.
 - Supports pipelined architectures.