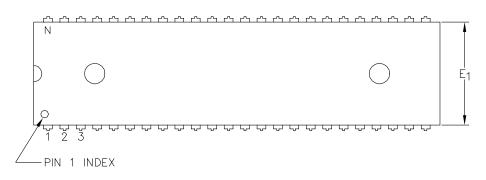
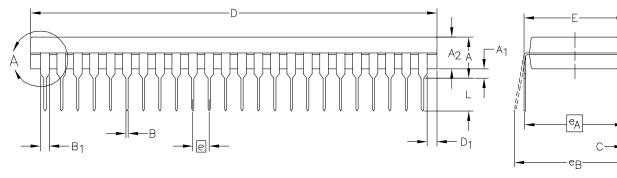
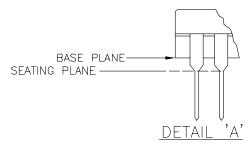
Plastic DIP (PD48) Package





SYMBO	INCHES	
Ê	MIN.	MAX.
А	~~	0.190
A1	0.015	*
Α2	0.125	0.195
В	0.014	0.022
В1	0.030	0.070
С	0.008	0.015
D	2,385	2,480
\mathbb{D}_1	0.005	4
E	0.600	0.625
E ₁	0,485	0,580
е	0.100 BSC	
eЧ	0.600 BSC	
eВ	*	0.700
L	0,115	0.200
N	48	



NOTES:

- 1. ALL DIMENSIONS AND TOLERANCES CONFORM TO ANSI Y14.5M-1982
- 2. 'D' AND 'E1' DIMENSIONS DO NOT INCLUDE MOLD FLASH OR PROTRUSIONS. MOLD FLASH OR PROTRUSIONS SHALL NOT EXCEED .010".
- 3. LEAD FINISH: SOLDER PLATE
- 4. CONFORMS TO JEDEC MS-011-AD

48-PIN PLASTIC DIP (PD48)

© 2001 Xilinx, Inc. All rights reserved. All Xilinx trademarks, registered trademarks, patents, and disclaimers are as listed at http://www.xilinx.com/legal.htm.
All other trademarks and registered trademarks are the property of their respective owners. All specifications are subject to change without notice.