SAN 101

Presented by: Pete Vargas Mas



Infinity I/O, Inc Box 398, Half Moon Bay, CA 94019 (650) 712-8975 www.infinityio.com



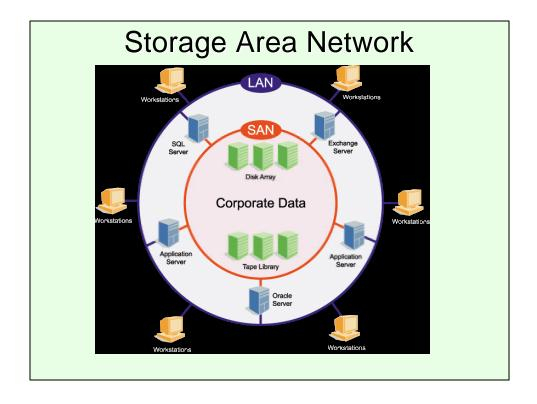


SAN 101

This class will explain how Storage Area Networks (SANs) operate, the basic operation of fiber channel and the interoparability issues of managing multiple remote attached storage devices. We will also show the newest switch-to-switch break through on different switch vendors common on a fabric. We will describe how the emerging network storage protocols (iSCSI, IP over FC) interoperate and how you can build and manage them in an enterprise network, as well as how this SAN can and will be managed world-wide.



A network whose primary purpose is the transfer of data between computer systems and storage elements and among storage elements. Abbreviated SAN. A SAN consists of a communication infrastructure, which provides physical connections, and a management layer, which organizes the connections, storage elements, and computer systems so that data transfer is secure and robust. The term SAN is usually (but not necessarily) identified with block I/O services rather than file access services. A storage system consisting of storage elements, storage devices, computer systems, and/or appliances, plus all control software, communicating over a network.



SAN Components

- Servers with Host Bus Adapters
- Storage Systems
 - RAID Redundant Array of Inexpensive Disks
 - JBOD Just a Bunch of Disks
 - Tape Drive or Library
 - · Optical Storage
- Hubs and Switches
- Bridges
- Storage Area Network Management tools



SAN Advantages

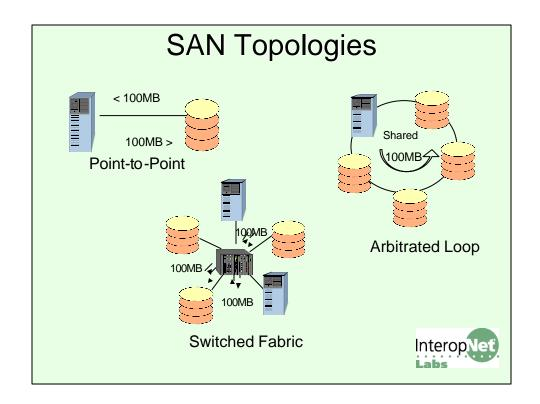
- Scalable
- Enhanced Device Connectivity
- Storage Consolidation
- LAN-free backup
- Serverless Backup
- Server Clustering
- Heterogeneous Data Sharing
- · Disaster Recovery Remote Mirroring

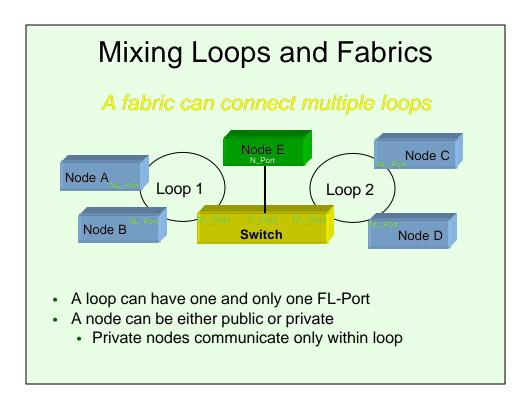


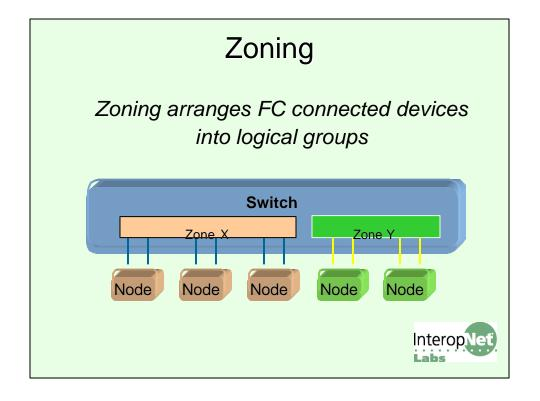
Scalability and Performance

- Storage expansion
 - · No impact on servers
- Server expansion
 - · No impact on storage
- · Load balancing
 - · Active parallel paths
- · Bandwidth on demand
 - · Robust topology add more nodes to the fabric









Fibre Channel

A set of standards for a serial I/O bus capable of transferring data between two ports at up to 100 MBytes/second, with standards proposals to go to higher speeds. Fibre Channel supports point to point, arbitrated loop, and switched topologies. Fibre Channel was completely developed through industry cooperation, unlike SCSI, which was developed by a vendor and submitted for standardization after the fact.

-SNIA Glossary



FC Frame Classes

- Class 1
 - Acknowledged Connection Service
 - Full bandwidth w/ guaranteed delivery
 - Dedicated path between ports
- Class 2
 - Acknowledged Connectionless Service
 - Independently switched frames
 - Non-dedicated path between ports
- Class 3
 - Unacknowledged Connectionless Service
 - Same as Class 2 without acknowledgements
 - Invalid frames are discarded.
 - ULP provides error correction/handling

How does Fibre Channel Compare?

Storage, network, video, clusters	Network	Network, video
	clusters Network	
point -to-point loop hub, switched	Point-to-point hub, switched	Switched
1.06 Gbps	1.25 Gbps	622 Mbps
2.12 Gbps, 4.24 Gbps	Not defined	1.24 Gbps
Yes	No	No
None	Yes Yes	
Variable, 0-2KB	Variable, 0-1.5KB Fixed, 53B	
Credit Based	Rate Based	Rate Based
Copper and Fiber	Copper and Fiber	Copper and Fiber
Network, SCSI, Video	Network Network, video	
	1.06 Gbps 2.12 Gbps, 4.24 Gbps Yes None Variable, 0-2KB Credit Based Copper and Fiber	1.06 Gbps 1.25 Gbps 2.12 Gbps, 4.24 Gbps Not defined Yes No None Yes Variable, 0-2KB Variable, 0-1.5KB Credit Based Rate Based Copper and Fiber Copper and Fiber

How Does FC Compare to SCSI?

	Fibre Channel	Fibre Channel AL	Parallel SCSI
Connections	16 Million	126	15
Distance	10km	10km	25m
Bandwidth	100 MB/sec Per connection	100 MB/sec Shared Bandwidth	160 MB/sec Shared Bandwidth
Hot Plug	Yes	Yes	No
Multiple Protocols	Yes	Yes	No

SAN Components

- Cables
- Interfaces/Adapters/HBAs
- Hubs
- Switches
- Bridges
- Storage Systems



RAID







An acronym for Redundant Array of Independent Disks, a family of techniques for managing multiple disks to deliver desirable cost, data availability, and performance characteristics to host environments.


JBOD








Acronym for "Just a Bunch Of Disks." Originally used to mean a collection of disks without the coordinated control provided by control software; today the term JBOD most often refers to a cabinet of disks whether or not RAID functionality is present.



Host Bus Adapters & Interfaces





- PCI to FC Adapter
 - 32/64-bit, 33/66-MHz, PCI compliant

 - Other buses SBUS, cPCI1 & 2 GB/sec FC performance
- **Features**
 - GigaBit Interface Converters
 - SNMP and MIB compliance
 - AL and Fabric login support
 - Copper/optical media support





Multi-Port Fibre Channel Hubs

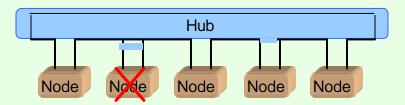






6 -16 ports, copper or optical GBIC's Network management software Supports FC-AL

Fibre Channel Hub



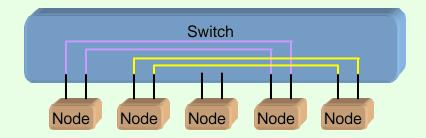
- Features
 - Zoning
 - Integrated SNMP and MIB-compliant management
 - Configuration management tools and utilization monitoring
 - Automated port isolation and device failover
 - Fabric upgradeability/integration

Fibre Channel Switch




- Multi-Port Fibre Channel Switches
 - 8 -16 ports (or more)
 - · Copper or optical GBIC's
 - · Fast, non-blocking, dedicated bandwidth
 - Special services (time, name, etc.)

Fibre Channel Switch

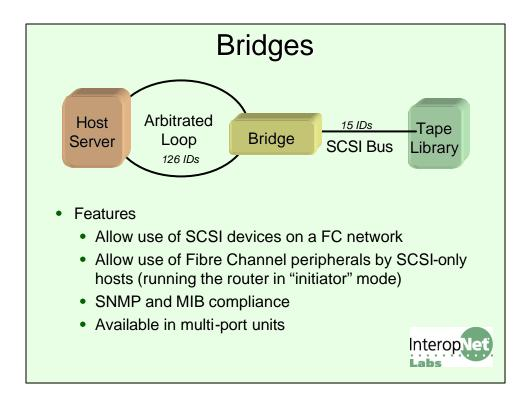


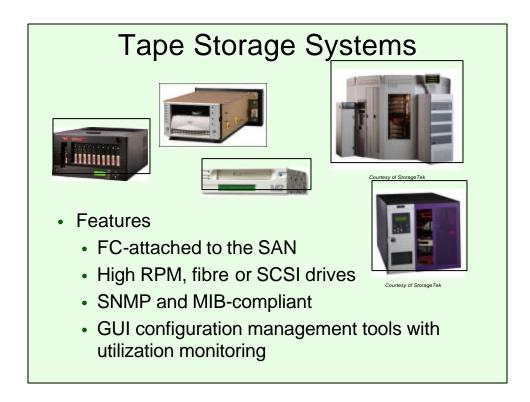
- Features
 - Zoning
 - Integrated SNMP and MIB-compliant management
 - Configuration management tools with utilization monitoring
 - · Automated port and device fail-over

Bridges

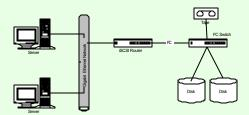


- FC-SCSI Router/Bridge
 - Maps SCSI devices to devices within the FC-AL
 - Configurable mapping table
 - SNMP management





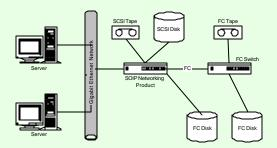
iSCSI



iSCSI is a SCSI transport protocol for mapping of block-oriented storage data over TCP/IP networks linking data storage facilities, developed by the Internet Engineering Task Force (IETF).

The iSCSI standards are being developed by the Internet Engineering Task Force and the draft specification is available at the IETF Web site http://www.ietf.org/.

Storage Over IP (SOIP)



The SoIP Framework is an open, standards-based architecture for deploying native IP storage solutions using the IP Storage standards within the IETF IP Storage Working Group such as iSCSI and iFCP.

Nishan Systems, the Nishan logo, Storage over IP and SoIP are trademarks of Nishan Systems

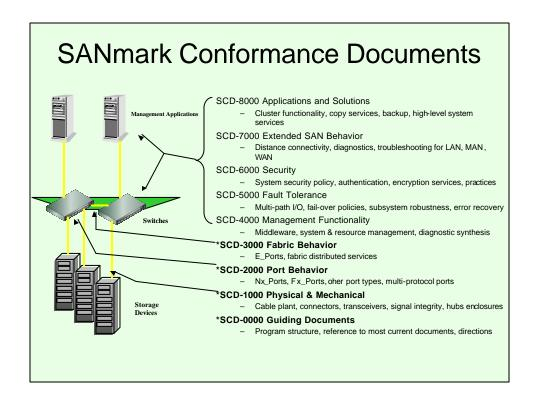
Switch Interoperability

- Demonstration of open, standards-based Fabric Switch Interoperability
- ANSI NCITS T11 standards
 - Fibre Channel Switched Fabric-2 (FC-SW2)
 - Fibre Channel Methodologies for Interconnects (FC-MI)
- Multi vendor, heterogeneous Fibre Channel fabric based on E_Port connections
- Interoperability tested using SANmark test suite (SCD-3001)

SANmark Overview

- Comprehensive suite of standard conformance tests, from physical to application layer
- Developed by FCIA in cooperation with ANSI T11 and University of New Hampshire
- SANmark Conformance Documents specify test suites, procedures and supporting standards
- SANmark Architecture Levels divide functionality of entire I/O system, up to the application layer
 - Allows entire industry to participate in development of test suites and specifications
- SCD2003 defines NX Port fabric attach
- SCD3001defines E_Port switch interoperability





Thank You for Attending This Session